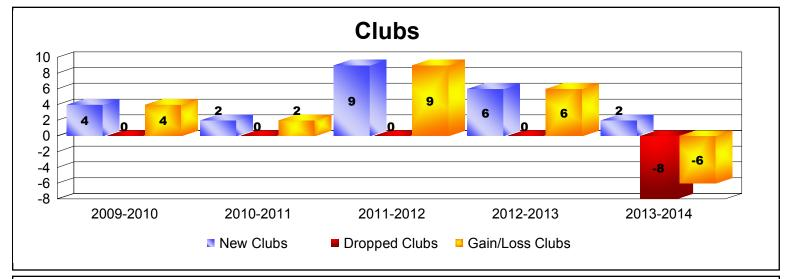
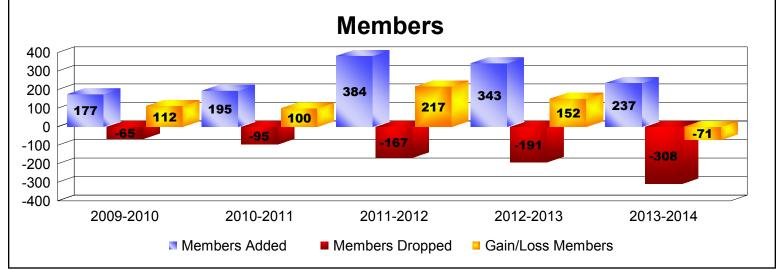
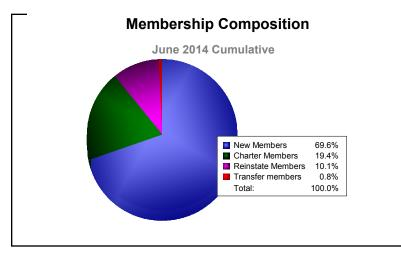
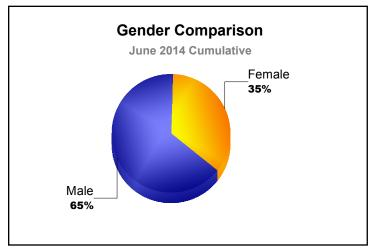
District 322C5 As of June 2014 Cumulative

Year	New Clubs	Dropped Clubs	Gain/ Loss Clubs	New Members	Charter Members	Reinstate Members	Transfer Members	Total Member Added	Total Members Dropped	Gain/ Loss Members
2009-2010	4	0	4	88	80	7	2	177	-65	112
2010-2011	2	0	2	140	40	14	1	195	-95	100
2011-2012	9	0	9	125	222	35	2	384	-167	217
2012-2013	6	0	6	158	134	40	11	343	-191	152
2013-2014	2	-8	-6	165	46	24	2	237	-308	-71
Average	5	-2	3	135	104	24	4	267	-165	102









MBR0065 Page 1 of 1 9/2/2014 12:31:39PM